

9334A SERIES

ULTRA-PRECISE "AIR" RESISTANCE STANDARDS

Very High Stability Calibration Laboratory Resistance Standards



FEATURES

- 12 Month Stabilities Low as 2 ppm
- Wide Operating Range 18 °C to 28 °C
- Resistance Range 1 $\mu\Omega$ to 100 $G\Omega$
- ISO/IEC 17025 Calibration Included
- Low Temperature Coefficients
- Compact and Ruggedized
- Nominal Initial Accuracy < 2 ppm
- Voltage Hysteresis < 0.1 ppm
- High Power Rating, Low Power Coefficients
- Guard and Shield Compliant
- Direct Plug-In Models for Wavetek 1271 and 1281 DMMs
- 1 GΩ Direct Plug-In for Agilent 3458A
- 1 G Ω and 10 G Ω Direct Plug-In for Fluke 8508A DMMs
- Special Values Available On Request



For The Ultimate Resistance Standard - Check Out The 6634A TEMPERATURE STABILIZED RESISTANCE STANDARD!

GUILDLINE INSTRUMENTS 9334A SERIES of Resistance Standards are designed as very stable laboratory standards for high accuracy resistance calibration in air, without the need for a temperature controlled bath.

They can be used as working standards or highly reliable and rugged transfer standards. The 9334As are extremely useful for the calibration of resistance ranges of multi-function calibrators and high accuracy DMMs, as well as being used in more classical standards and calibration laboratory applications.

The 9334A Series Precision Resistance Standards are available in a wide range of off the shelf and custom values to satisfy demanding applications between 1 $\mu\Omega$ and 100 G Ω .

Hysteresis error is better than 0.1 ppm when stressed at three times the maximum voltage, and less than 0.3 ppm over a temperature cycle from 0 °C and 40 °C. Connections to these resistance standards are via 4-terminals up to 1 $M\Omega$ and via two terminals for values above 1 $M\Omega$.

The 9334AH-1G and the 9334AW-1G Models provide a solution for the difficulties in calibrating the HP/Agilent 3458A and the Wavetek/Datron 1271 & 1281 model DMMs. These DMM's verification at high resistance (>10M Ω) make it difficult to obtain stable readings. The special 9334A models are designed to fit directly into the DMM's input terminals, without the necessity of external leads and the inherent problems of noise pickup. These special models handle voltages up to 1500 V!

Special values such as 0.25 Ω , 25 Ω , and 200 Ω are available for precision thermometry. Standards available for Quantum Hall Effect applications include 6.4532 k Ω and 12.9064 k Ω . If linearity verification of a long scale DMM is your challenge, 1.9x cardinal resistance points are available. If you have a special resistance application between 1 $\mu\Omega$ and 100 G Ω , Guildline can supply a precision standard to fulfill your requirements.


The 9334A Resistance Standards are the world's most accurate and stable air resistance standards available. During manufacturing, the temperature coefficients are verified by actually measuring each standard at 3 temperature points (i.e. at 21 °C, 23 °C, and 25 °C) using a primary level Direct Current Comparator Bridge and an air or oil bath. This ensures that the resistance standard meets the published temperature coefficient specification over the standards recommended range. For example, at 10 k Ω , with a wide laboratory environment of 23 °C with control to \pm 3 °C, the worse case effect due to temperature will be a remarkable 0.2 ppm!

The design of Guildline's 9334A Series Resistance Standards is based on extensive innovation, design knowledge, and manufacturing experience in building resistance standards since 1957. Guildline Resistance Standards are made with multiple elements in parallel or series rather than using a single element as per competitive products.


This approach lowers the drift that is seen with a single element and reduces the internal noise generated inside the reference resistor. The result is industry leading annual drift rates.

For values from 1 m Ω to 100 G Ω , the design starts with every resistance element going through an exacting process that ensures quality and long term stability. This process is diagrammed as shown:

Resistance Element Build Up

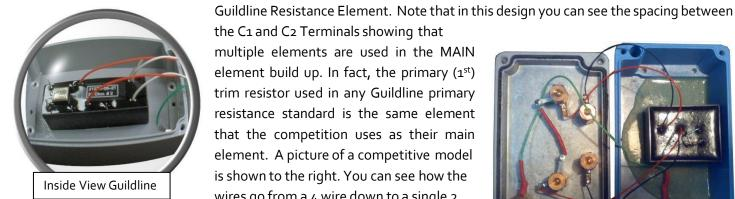


The multiple elements are sealed in epoxy for protection against humidity, are bonded to a thermal block, and are placed into the provided EMI shielded outer case with high quality gold plated terminals attached.



This multi-element design and associated manufacturing techniques are unique to Guildline Resistance Standards. Other manufactures say they also use a multi-resistor design, but they use a single main element resistor (e.g. 1 k Ω) with multiple inexpensive TRIM resistors used to get close to the nominal value. However, they (misleadingly) state that they use a multi-resistor design! Competitor's resistance standards also use cheaper components and multiple internal connections which results in a noisier resistor with poor secondary performance - even though on paper their specifications are stated to match Guildline's.

While anyone can state that their design is superior, a picture clearly shows the differences. On the left is an individual



the C1 and C2 Terminals showing that multiple elements are used in the MAIN element build up. In fact, the primary (1st) trim resistor used in any Guildline primary resistance standard is the same element that the competition uses as their main element. A picture of a competitive model is shown to the right. You can see how the

wires go from a 4 wire down to a single 2

Inside View Competitive Model

9334A-10u RESISTANCE STANDA

wire connection where the unit is sealed. This means a single resistor is used as the MAIN element. Also note all the cheap resistors in the competitive model that are used to trim the resistance value. This is because of excessive drift prior

to shipment. In addition, the use of multiple internal connections, dissimilar metals, and overall poor build quality contribute to poor performance. The competition focuses on using an inexpensive design and guick build. In comparison Guildline's Standards use best design techniques and will perform for years as Primary Standards. Guildline is proud to describe our build process and to provide pictures showing the quality of our standards.

The 9334A Series starts with the Low to Ultra-Low Values. The internal design is unique and proprietary. With this design, Guildline is able to achieve amazing specifications. The available standard values in this range start at 1 $\mu\Omega$

and go all the way in decade values to 10 m Ω . For values less than 1 m Ω , the current (C) Terminals are easily identified by the large black knob terminals. These terminals can handle currents from 20 A all the way up to 100 A. With their ultralow drift specifications, just 5 ppm per year for the 10 m Ω standard, these units are perfect for calibrating precision DC sources such as Transconductance Amplifiers, milli and micro Ohmmeters and precision sources. The resistor



element is securely mounted to the inside of a hermetically sealed aluminum enclosure. Beryllium copper, gold plated binding posts

are provided for measuring the voltage drop. The fifth (gold) connector is for chassis ground. For Values $1m\Omega$ and above, the current terminals are the standard 5-way beryllium copper, gold plated binding posts, same as the potential (voltage) terminals.

9334A Series Mid-Range values start at 100 m Ω and go all the way to 1 M Ω . These are the world's most accurate and stable 4-terminal Resistance Standards available. The 9334A-1 Ω and the 9334A-1ok Ω are the only Air Resistance Standards available today with 1 year specifications that allow a full 4:1 artifact verification of a Fluke 5720. The 1 Year drift specification for the 9334A-1 Ω is only 2.5 ppm, while the 9334A-10k 1 year specification is only 2 ppm. This means no special

characterization or 6-month calibration intervals for these values minimizing life cycle and calibration costs. The best in primary drift and other specifications means you are getting the best value for your money!



For 9334A Series Mid-Range values, the resistor elements are securely mounted to the inside of a hermetically sealed aluminum enclosure.



5-way beryllium copper, gold plated binding posts provide low thermal connections. C1 and C2 connections are used to apply the test current or voltage to the resistor. The P1 and P2 connections are used to measure the voltage drop and thus the resistance. The fifth connection is for chassis ground as seen in the picture to the right.

9334A Series High to Ultra-High values are available in two-wire configurations. The HIGH VALUE MODELS start at 10 M Ω and continue to 100 G Ω with the best available specifications today from any commercial "Air" Resistance Standard. With the exception of the 10 M Ω Model, which is rated to 1 kV DC, all high to ultrahigh value models can handle up to 1500 V DC. With the best yearly drift specification, the highest voltage handling capability, and the very low voltage coefficients, these standards are perfect for calibration of long scale DMM's such as the Fluke 8508 (which can produce up to 200 V). They are also the best available solution for calibrating Meg-Ohmmeter, Electrometers and other high resistance applications. No need to worry about overloading these standards.



For high to ultra-high values, three 5-way beryllium copper, gold plated binding posts provide connection points located on the top of the resistance standard. The P1 and P2 connections are used to both apply the test voltage to the resistor and to measure the resistance. The third connection is for chassis ground as can be seen in the above picture.

9334A SERIES "H" AND "W" STANDARD CASE STYLES

In high resistance measurements, cables can pick up electrical noise. Air movement around the cables can also significantly impact the measurement reading stability. By plugging a resistance standard directly into the front panel of an instrument, resistance measurement

stability is greatly enhanced and errors associated with cabling are removed. The 9334A Line of Standard Resistors offers a series of Direct Plug-In Models for calibration and verification of High End Performance Digital Multimeters (DMMs). These include the Keysight/Agilent/HP 3458A Series, the Fluke 8508 Series, and the Wavetek/Datron 1281/1271 Series of DMMs.

The "H" Series of 9334As incorporate terminal spacing for the Agilent/HP and Fluke series of DMMs. Because of its universal design, this Direct Plug In Series will work for either 2 terminal measurements or 4-wire measurements for any of these meters. The layout for the individual resistors (H and W) are marked on each resistor case. The 9334A "W" Series has the same specifications as the "H" series. However, due to the slight differences in the Wavetek/Datron DMM's input terminal spacing, the "W" Model will only work with this series of DMMs.





The 9334A Series is designed for use with Direct Voltage or Direct Current. For AC Voltage and AC Current applications see our 7334A Series of AC/DC Resistance Standards and our 7340 / 7350 Series of AC Shunts. For secondary Precision Air Resistance Standards, check out our new 9333 Series which are built in a similar manner to our 9334A Resistance Standards. The specifications and performance of the 9333 Resistance Standards outperform many other manufactures primary resistance standards.

Specifications - Guildline encourages customers to fully evaluate all specifications. For example, in temperature one manufacturer's specification is 0.4 ppm PER degree from <23 °C> which indicates either positive or negative change as indicated by the symbols "<>". Hence +1 °C is 0.4 ppm and -1 °C is 0.4 ppm, which means a real temperature coefficient of 0.8 for ±1 °C change. Guildline uses the industry standard specification of ±1 °C from 23 °C which means 0.2 ppm for this same 2 °C Change. Other manufacturers simply match Guildline range and specifications on paper, but their ISO/IEC 17025 Scope of Accreditation does not have the required uncertainty to verify their claims.

There are two levels of specifications for stability for the 9334A Series. The 1st year stability is the maximum drift specification after the first year of ownership; the 2nd year drift is the maximum drift specification for subsequent years of ownership. For example, if you purchased a 1 m Ω model (9334A-0.001), after 12 months of use the measured value should be no more than 15 ppm from the initial calibration value. Then for the 2nd year of use, the unit should not drift any more than 10 ppm. Over time the drift of a Guildline Standard will decrease.

Specifications for Low to Ultra-Low Values (4-Wire)

Model	Initial 1	Stability (± ppm) ²		Maximu	ım Limits	Temperature	Voltage 4	
(Nominal Ω)	Tolerance ± ppm	Initial 12 Months 3	2 nd Year ³	Current (A)	Voltage (V)	Coefficient ± ppm/°C	Coefficient ± ppm/V _{dc}	
9334Α-1μ	500	250	50	100	0.0001	50	NA	
9334Α-10μ	200	100	25	50	0.0005	25	NA	
9334Α-100μ	50	25	15	20	0.002	8	NA	
9334A-0.001	20	15	10	6	0.01	1.5	NA	
9334A-0.01	10	10	5	3	0.03	0.5	NA	

Specifications for Mid-Range Values (4-Wire)

Model	Initial 1	Stability (± ppm) ²		Maxim	um Limits	Temperature	Voltage 4 Coefficient ± ppm/V _{dc}
(Nominal Ω)	Tolerance ± ppm	Initial 12 Months 3	and Vaara		Voltage (V)	Coefficient ± ppm/°C	
9334A-0.1	5	4	4	1000	0.1	0.3	NA
9334A-1	2	2.5	2.5	320	0.32	0.2	NA
9334A-10	2	2.5	2.5	100	1	0.2	NA
9334A-25	2	2.5	2.5	64	1.6	0.2	NA
9334A-100	2	2.5	2.5	32	3.2	0.2	NA
9334A-400	2	2.5	2.5	16	6.3	0.2	NA
9334A-1k	2	2.5	2.5	10	10	0.2	NA
9334A-10k	2	2.0	2.0	3.2	32	0.2	0.01
9334A-100k	3	4	4	1	100	0.3	0.03
9334A-1M	5	4	4	.32	320	0.3	0.05

Specifications for High to Ultra High Values (2-Wire)

Model (Nominal Ω)	Initial 1	Stability (± ppm) ²		Maximu	ım Limits	Temperature	Voltage 4
	Tolerance ± ppm	Initial 12 2 nd Year ³ Months ³		Current (μΑ) Voltage (V)		Coefficient ± ppm/°C	Coefficient ±ppm/V _{dc}
9334A-10M	15	5	5	100	1000	2.5	0.1
9334A-100M	35	20	10	15	1500	6	0.2
9334A-1G	50	25	10	1.5	1500	6	0.3
9334AH-1G	50	25	10	1.5	1500	6	0.3
9334AW-1G	50	25	10	1.5	1500	6	0.3
9334A-10G	100	100	20	0.15	1500	25	0.5
9334AH-10G	100	100	20	0.15	1500	25	0.5
9334A-100G	350	200	50	0.015	1500	250	1

Note1: Nominal initial tolerance is defined as the maximum variation of resistance mean values as initially adjusted at the point of sale.

Note 2: Calibrated in air at 23 °C traceable to the SI unit of electric resistance, calibration uncertainties expanded and expressed at the 95 % level of

confidence. An ISO/IEC 17025 accredited certificate and report of calibration stating the calibrated value and estimated uncertainty is provided with

each resistor.

Note 3: Initial 12-month drift is for first year of ownership only. The initial 12-month drift is higher due to stabilization of elements. After the initial 12

months, the two-year specification is used as the maximum yearly drift specification.

Note4: Voltage hysteresis: negligible to < 0.1 ppm. Temperature hysteresis: < 0.3 ppm between o °C and 40 °C

Note 5: Special/Custom Values available upon request.

GENERAL SPECIFICATIONS											
Temperatur	Operating Humidity (Non-Condensing)				Storage Humidity (Non-Condensing)						
Operating	Storage		(Models ≤1 MΩ) (M		(Models	(Models ≥10 MΩ)		(Models ≤1 MΩ)		(Models ≥10 MΩ)	
18 °C to 28 °C	-20 °C to 60 °C		15 % to 70 % RH		15 % to 50 % RH		15 % to 80 % RH		15 % to 80 % RH		
Dimensions	Height		Width Depth		pth	Weight		Shipping Weight			
Models > 100 μΩ	88 mm	3.5"	124 mm	4.9"	79 mm	3.1"	.63 kg	1.4lbs	1 kg	2.2 lbs	
Models ≤ 100 μΩ	97 mm	3.8"	124 mm	4.9"	79 mm	3.1"	1.1 kg	2.4 lbs	2 kg	4.4 lbs	

Ordering Information					
9334A-Model	Resistance Standard (List Decade Ohmic Value For Model)				
9334AH-Model	List Value. For Keysight (Agilent/HP) and Fluke Long Scale DMM's				
9334AW-Model	List Value - For Wavetek 1281 and 1271 Models				
9334A-X	Customer Specified Value (State Value)				
	ISO/IEC 17025 Accredited Calibration Certificate Included				
/TM	Technical Manual Included				
92302	100 Ampere Lead Set				
/Temp	Additional Customer Specified Temperature Point (Charge)				
/Voltage	Additional Customer Specified Voltage Point (Charge)				
/Current	Additional Customer Specified Current Point (Charge)				
*Other Precision Leads Are Available – Call and tell us your requirements					

GUILDLINE IS DISTRIBUTED BY:



Bât. Les Lauriers - L'Orée des Mas Avenue du Golf 34670 Baillargues - France Téléphone : +33(0)9 52 08 08 09

contact@evomesure.com www.EvoMesure.com